

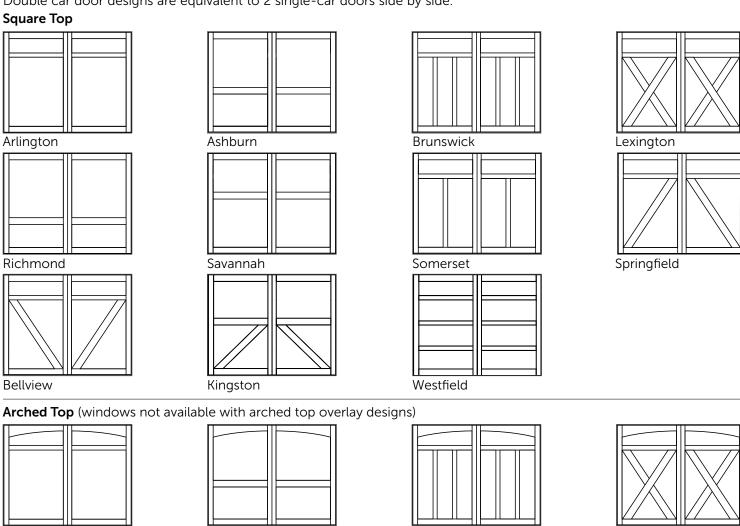
MODEL 6600

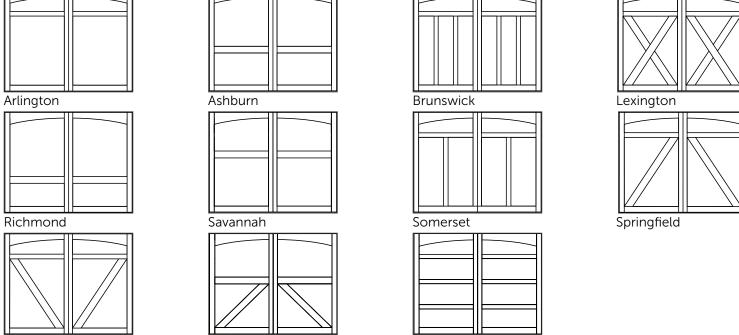


Choose Your Style

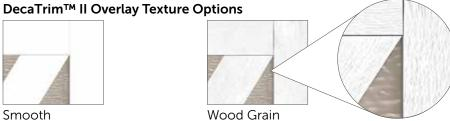
All door top sections are available in arched or square designs.

Double car door designs are equivalent to 2 single-car doors side by side.





Westfield



Smooth

Choose Your Color

DecaTrim[™] II overlays are provided in White only. For a two-toned look, choose from, Almond, Taupe, Brown or Black as shown below.











White/White

Almond/White

Taupe/White

Brown/White

Black/White

Actual colors may vary from brochure due to fluctuations in the printing process. Always request a color sample from your Dealer for accurate color matching.

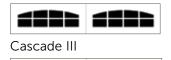
Choose Your Window

Window patterns are shown for a typical single-car door. Spacing of windows may change depending on door size. Not all windows are available in all door sizes.

DecaTrim™ II Smooth Overlay windows

The following standard window options feature a smooth DecaTrim[™] II overlay board to match the door's design.









Arched Stockton

Waterton III

DecaTrim™ II Wood Grain Overlay windows

For doors ordered with wood grain overlays, the following windows are available.









Clear Long

Somerton



Wyndbridge

Stockton Arch

Cold Environment windows

For northern regions with extreme cold environments, the following upgraded windows are strongly recommended. These windows include two plastic frames that provide an extra seal to protect the door section from harsh weather conditions. Optional 1/2" insulated glass is also available.





Arched Stockton





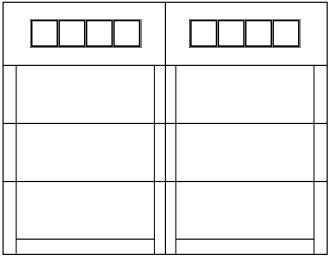




Waterton III

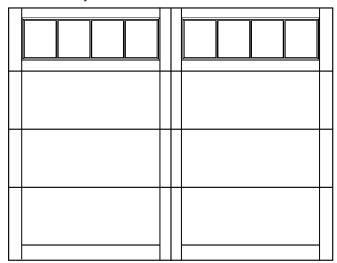
Window Comparison

Doors built with the **DecaTrim™ II Smooth Overlay** windows use a cleaner looking top section design where the wood overlay is routed from a wood face panel.



8x7 6600 Arlington with Stockbridge DecaTrim™ II windows

Doors with Cold Environment and DecaTrimTM II Wood Grain Overlay windows use a classic wood door design with the top section constructed from wood overlay boards.



8x7 6600 Arlington with Stockbridge **Cold Environment windows**

Choose Your Hardware



Two Spear pull handles and one bottom lift handle are included for single car doors. Double car doors come with two sets of decorative hardware (four Spear pull handles and two bottom lift handles). Decorative hinges are also available, please see dealer for details.

Additional hardware designs are shown below.





Aspen



Barcelona



Conifer



Fleur-de-Lis



unique. durable. stylish.

Made with two layers of steel, polyurethane foam insulation and DecaTrimTM II Overlays.

The Model 6600 is not only durable, but a unique way to add style and curb appeal to your home.



PERFORMANCE FEATURES



Insulation

Model 6600 comes with foamed-in-place polyurethane insulation with an R-value of 12.12*, which can improve the thermal efficiency of your garage space, reduce street noise and make the door operate more quietly.



Durable DecaTrim™ II Overlays

These overlay boards are specially treated to resist termites, weather and fungal decay.

Joint Seals

Snug fitting tongue-and-groove section joints reduces wind and weather from entering the garage.

*Wayne Dalton uses a calculated door section R-value for our insulated doors.

Heavy Duty Hinges

Attractive 14-gauge heavy duty hinges provide maximum strength between sections, stability and smoother door operation.

Quiet Rollers

Ball-bearing rollers with nylon wheels and solid steel shafts provide years of smooth, quiet and dependable service.



Windsafe™

Available with optional hardware and reinforcement for high-wind regions. Please consult your dealer for details.



Model 6600 offers a Limited Lifetime Warranty on the steel skin. Two year warranty against delamination on factory attached overlay material. Warranties vary by model, and are available upon request. See full text of warranty for details.





Garage Door Design Center

Visit wayne-dalton.com/commercial to find our Architect Resource Center. In this tool, you will quickly find all of the specifications, drawings and documents you need to complete your project.



DISTRIBUTED BY:

2501 S. State Hwy 121 Bus., Ste 200 Lewisville, TX 75067

wayne-dalton.com











